

Vector Borne Disease 2020 Surveillance Report

Summit County Public Health



Report Weeks 19 and 20 (September 27 to October 10, 2020) MMWR Weeks 40 and 41

This report will be issued from June through October of each year (or later if vector-borne diseases are still a concern). Surveillance will include human cases and testing of mosquito pools in Summit County. It will also include updates from Ohio and around the nation. It will include all vector-borne diseases that are prevalent in the Ohio and the region.

SUMMIT COUNTY SURVEILLANCE

Week(s)	# of WNV tests ordered this period	# of positive WNV tests this period	Cumulative # of tests ordered this season	Cumulative # of positive tests this season	Percentage of positive tests
Weeks 1 & 2: 5/24 to 6/6	3	0	3	0	0.0%
Weeks 3 & 4: 6/7 to 6/20	9	1	12	1	8.3%
Weeks 5 & 6: 6/21 to 7/4	6	0	18	1	5.6%
Weeks 7 & 8: 7/5 to 7/18	7	0	25	1	4.0%
Weeks 9 & 10: 7/19 to 8/1	8	1	33	2	6.1%
Weeks 11 & 12: 8/2 to 8/15	8	1	41	3	7.3%
Weeks 13 & 14: 8/16 to 8/29	6	0	47	3	6.5%
Weeks 15 & 16: 8/30 to 9/12	12	0	59	3	5.1%
Weeks 17 & 18: 9/13 to 9/26	7	0	66	3	4.6%
Weeks 19 & 20: 9/27 to 10/10	3	0	69	3	4.4%
Weeks 21 & 22: 10/11 to 10/24					

Note: Reporting may not be completed each week. Numbers will be updated when reports are received

West Nile virus testing (Table 1): During surveillance period Weeks 19 and 20, there were 3 tests for West Nile virus ordered by Summit County hospitals, none were positive. So far this season, there have been 3 positive results for IgG antibody only for the West Nile virus, which is an indication of immunity due to a past exposure and were not active infections.

Lyme disease testing (Table 2): There were 58 diagnostic test series performed for Lyme disease during Weeks 19 and 20, with 8 positive or indeterminate test results. The CDC currently recommends a two-step process when testing blood for evidence of antibodies against the Lyme disease bacteria (*Borrelia burgdorferi*). Both steps can be done using the same blood sample. The first step uses a testing procedure called "EIA" (enzyme immunoassay) or rarely, an "IFA" (indirect immunofluorescence assay). If this first step is negative, no further testing of the specimen is recommended. If the first step uses a test called an immunoblot test, commonly, a "Western blot" test. Results are considered positive and the case is confirmed only if the EIA/IFA and the immunoblot are both positive.

Week(s)	# of Lyme tests ordered this period	# of positive or indeterminate Lyme tests this period	Cumulative # of tests ordered this season	Cumulative # of positive or indeterminate tests this season	Percentage of positive or indeterminate tests
Weeks 1 & 2: 5/24 to 6/6	41	5	41	5	12.2%
Weeks 3 & 4: 6/7 to 6/20	48	11	89	16	18.0%
Weeks 5 & 6: 6/21 to 7/4	76	13	165	29	17.6%
Weeks 7 & 8: 7/5 to 7/18	81	21	246	50	20.3%
Weeks 9 & 10: 7/19 to 8/1	57	14	303	64	21.1%
Weeks 11 & 12: 8/2 to 8/15	62	6	365	69	18.9%
Weeks 13 & 14: 8/16 to 8/29	54	10	419	79	18.9%
Weeks 15 & 16: 8/30 to 9/12	52	5	471	84	17.8%
Weeks 17 & 18: 9/13 to 9/26	48	7	519	91	17.5%
Weeks 19 & 20: 9/27 to 10/10	58	8	577	99	17.2%
Weeks 21 & 22: 10/11 to 10/24					

Note: Reporting may not be completed each week. Numbers will be updated when reports are received

Reported Vector-borne diseases in 2020 for Summit County residents (Table 3): As of October 10, there were 36 reported cases of Lyme disease; three were confirmed and the remaining 33 were suspected. Also reported were two confirmed cases of LaCrosse virus disease, one suspected case of Ehrlichiosis and one suspected case of babesiosis.

	Confirmed	Suspected	Notes
Tick-borne diseases:			
Babesiosis	0	1	
Erhlichiosis / anaplasmosis	0	1	
Lyme disease	3	33	
Powassan virus disease	0	0	
Rocky Mountain spotted fever	0	0	
Mosquito-borne diseases:			
Chikungunya	0	0	
Dengue	0	0	
Eastern equine encephalitis	0	0	
LaCrosse virus disease	2	0	
Malaria	0	0	
St. Louis encephalitis virus disease	0	0	
Zika virus infection	0	0	
West Nile virus infection	0	0	

Species name	Diseases associated	# identified
Mosquito species		
Aedes albopictus	Chikungunya, dengue fever, yellow fever	0
Aedes triseriatus	La Crosse encephalitis	43
Coquillettidia perturbans	Eastern equine encephalitis, West Nile virus	22
Tick species		
Amblyomma americanum	Ehrlichiosis, tularemia, red meat allergy	1
Dermacentor variabilis	Rocky Mountain spotted fever, tularemia	31
Ixodes scapularis	Lyme disease, babesiosis, anaplasmosis	13

Table 5. Reported Aseptic/viral meningitis cases in Summit County (confirmed & probable)			
Week(s)	Cases reported this period	Cumulative cases for the season	
Aseptic meningitis cases reported prior to season (1/1 to 5/23/2020)	5	-	
Weeks 1 & 2: 5/24 to 6/6	1	1	
Weeks 3 & 4: 6/7 to 6/20	0	1	
Weeks 5 & 6: 6/21 to 7/4	1	2	
Weeks 7 & 8: 7/5 to 7/18	0	2	
Weeks 9 & 10: 7/19 to 8/1	2	4	
Weeks 11 & 12: 8/2 to 8/15	0	4	
Weeks 13 & 14: 8/16 to 8/29	0	4	
Weeks 15 & 16: 8/30 to 9/12	0	4	
Weeks 17 & 18: 9/13 to 9/26	1	5	
Weeks 19 & 20: 9/27 to 10/10	1	6	
Weeks 21 & 22: 10/11 to 10/24			
Source: Ohio Disease Reporting System (ODRS)			

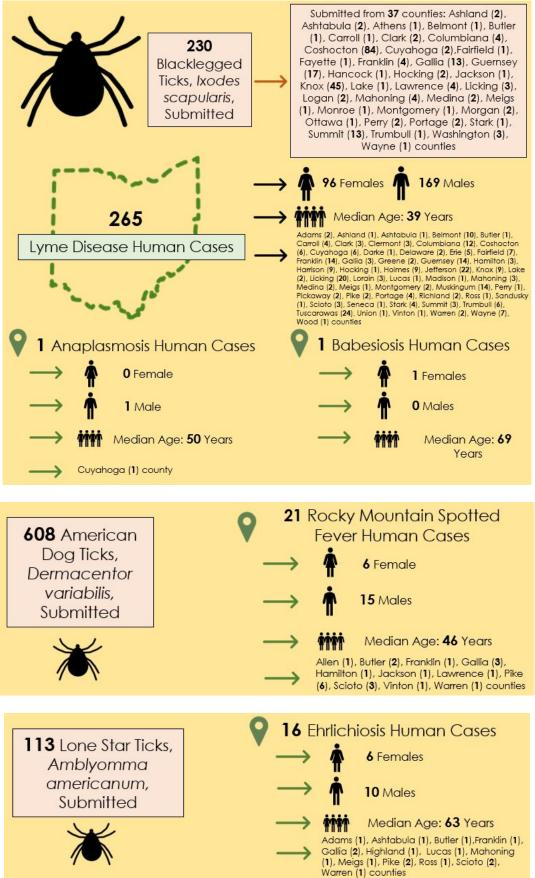
Reported aseptic/viral meningitis cases (Table 5): Prior to the reporting season, there were five reported cases of aseptic meningitis. One case was reported during Weeks 19 and 20, increasing the season total to six cases. Aseptic/viral meningitis is the most common type of meningitis and occurs predominately in the summer and fall. While most aseptic/viral meningitis cases are due to gastrointestinal or respiratory viruses, similar symptoms may be present with arthropod-borne diseases.

Mosquito testing (Table 6): Based on the ODH mosquito testing summary released on October 10, 7,697 mosquitoes were collected throughout Summit County, and 2,311 *Culex spp*. were combined as pooled samples. 101 of the pooled samples were tested (7 samples are pending) for West Nile virus, and two were positive.

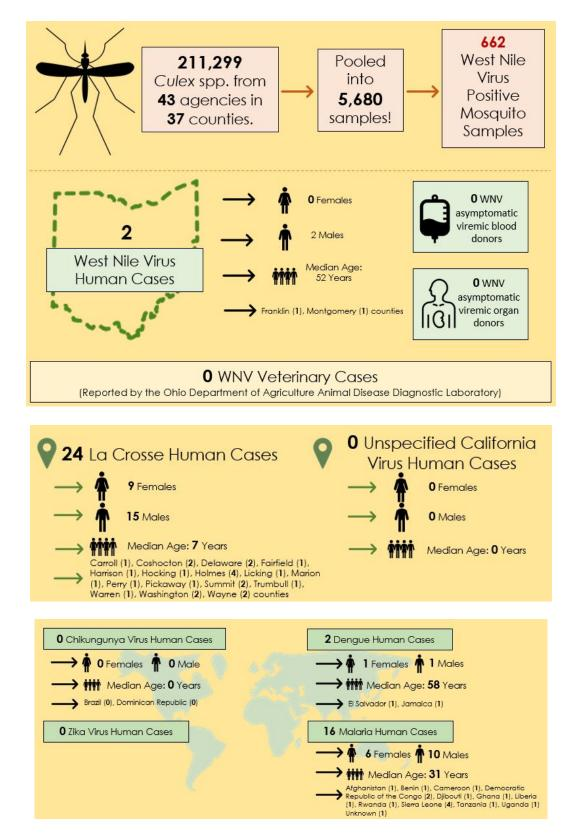
Table 6. Mosquito Testing in Summit County (samples processed by noon on 10/10/2020)		
Mosquitoes identified	7,697	
Pooled samples tested	101	
Positive WNV pooled samples	2	
Note: All mosquitoes pools tested were Culex spp.		

OHIO (GRAPHICS AS OF 10/8/2020) AND UNITED STATES SURVEILLANCE

(**Note:** Totals in these graphics are based CDC totals and represent finalized case counts. These will differ from the state totals in Table 7 due to reporting lags and case review by CDC)



Summit County 2020 Vector Borne Surveillance Report, Weeks 19 and 20



Source: https://odh.ohio.gov/wps/portal/gov/odh/know-our-programs/zoonotic-disease-program/news-and-events/vectorborne-disease-update

Special note for travelers:

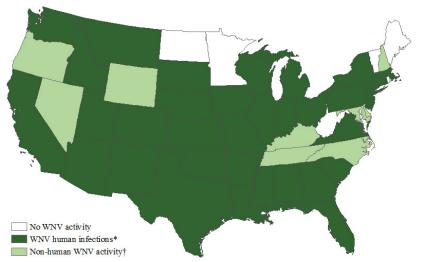
Ohioans traveling to areas where local transmission is occurring should be aware of the ongoing situation and make every effort to avoid mosquito bites. Additional information can be found from the <u>Centers for Disease Control and Prevention (CDC)'s Travelers'</u> <u>Health</u> and <u>Pan-American Health Organization</u> websites.

Table 7. Reported Vector Borne disease in Ohio and the United States, 2020

	ОНЮ	UNITED	UNITED STATES	
Disease	2020 (as of 10/10) cumulative	Weeks 19 and 20 (9/27 to 10/10)	2020 (as of 10/10) Cumulative	
Babesiosis	7	18	1327	
Chikungunya	1	0	19	
Dengue (includes dengue-like illness)	2	1	262	
Eastern equine encephalitis	0	0	9	
Erlichiosis / anaplasmosis	40	45	3538	
Jamestown Canyon virus disease	0	0	7	
LaCrosse virus disease	24	0	48	
Lyme Disease	1268	Not reported weekly by CDC		
Malaria	19	4	315	
Powassan virus disease	0	0	13	
Spotted fever rickettsiosis	148	Not reported weekly by CDC		
St. Louis encephalitis virus disease	0	0	6	
West Nile virus infection	2	7	368	
Zika virus infection, non-congenital	0	0	2	
Note: Data is provisional and subject to change	· · ·	•	•	

Source: https://wonder.cdc.gov/nndss/nndss weekly tables menu.asp and Ohio Disease Reporting System (ODRS)

Figure 1. West Nile virus activity by state – United States, 2020 (as of October 6, 2020)



West Nile virus infections in humans have been reported to CDC ArboNET from the following states: Alabama Arizona, Arkansas, California, Colorado, Connecticut, Florida, Georgia, Idaho, Illinois, Indiana, Iowa, Kansas, Louisiana, Massachusetts, Michigan, Mississippi, Missouri, Montana, Nebraska, New Jersey, New Mexico, New York, Ohio, Oklahoma, Pennsylvania, South Carolina, South Dakota, Texas, Utah, Virginia, Washington, and Wisconsin.

*WNV human disease cases or presumptive viremic blood donors. Presumptive viremic blood donors have a positive screening test which has not necessarily been confirmed.

tWNV veterinary disease cases, or infections in mosquitoes, birds, or sentinel animals.

Source: https://www.cdc.gov/westnile/statsmaps/preliminarymapsdata2020/activitybystate2020.html

About this report: Reporting agencies include Summit County hospital laboratories and the Ohio Department of Health. Vector-borne disease case data for Summit County are obtained from the Ohio Disease Reporting System.

Many thanks to all agencies who report vector-borne disease data weekly.

Reporting from participants may not be complete each week. Numbers may change as updated reports are received. For questions, please contact Joan Hall (jhall@schd.org) or the Summit County Public Health Communicable Disease Unit (330-375-2662). This report was issued on **October 17, 2020**.